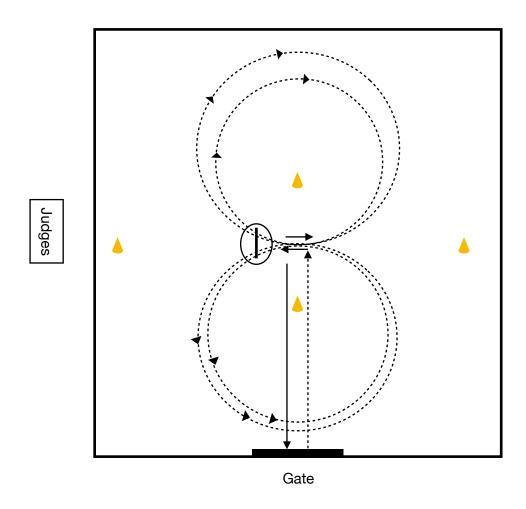
**CLASS:** Liberty Team (2+ horses)

**LEVEL:** Novice **PATTERN:** 1

- 1. Trot to center with Liberty team traveling at right shoulder.
- 2. Turn left to face judges.
- 3. Stop at center.
- 4. Trot 2 small circles to the right with Liberty team traveling at right shoulder.
- 5. Stop at center.
- 6. Demonstrate a stop cue and walk 1 full circle around Liberty team, either direction.
- 7. Trot 2 small circles to the left with Liberty team traveling at right shoulder.
- 8. Stop at center.
- 9. Trot Liberty team 2 small circles around handler to the left.
- 10. Change direction at center.
- 11. Trot Liberty team 2 small circles around handler to the right.
- 12. Stop at center.
- 13. Back 4 steps.

Exit arena.

CLASS: Liberty Team (2+ horses) LEVEL: Novice PATTERN: 1



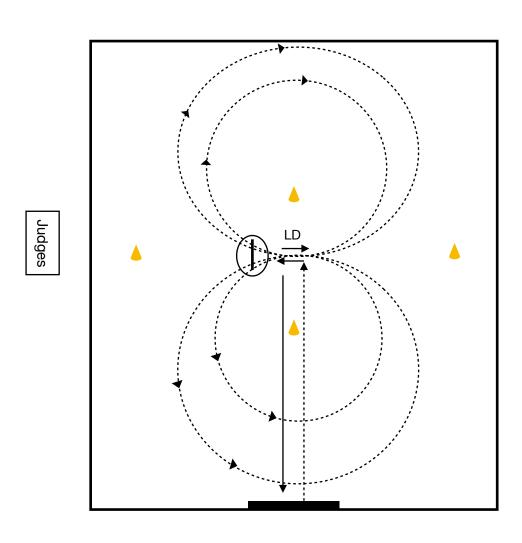
**CLASS:** Liberty Team (2+ horses)

**LEVEL:** Intermediate

**PATTERN:** 1

- 1. Trot to center with Liberty team traveling at right shoulder.
- 2. Turn left to face judges.
- 3. Stop at center.
- 4. Trot 1 large circle to the left with Liberty team traveling at right shoulder.
- 5. Change direction at center.
- 6. Trot 1 large circle to the right with Liberty team traveling at right shoulder.
- 7. Stop at center.
- 8. Demonstrate a stop cue and walk 1 circle around Liberty team, either direction.
- 9. Trot Liberty team 2 small circles around handler to the left.
- 10. Change direction at center.
- 11. Trot Liberty team 2 small circles around handler to the right.
- 12. Stop at center.
- 13. Back 4 steps.
- 14. Separate horses and lay 1 horse down.
- 15. Other horse stands at a stop cue.
- 16. Ask laying down horse to stand and rejoin other liberty horse Exit arena.

CLASS: Liberty Team (2+ horses) LEVEL: Intermediate PATTERN: 1



**CLASS:** Liberty Team (2+ horses)

LEVEL: Distinguished

**PATTERN:** 1

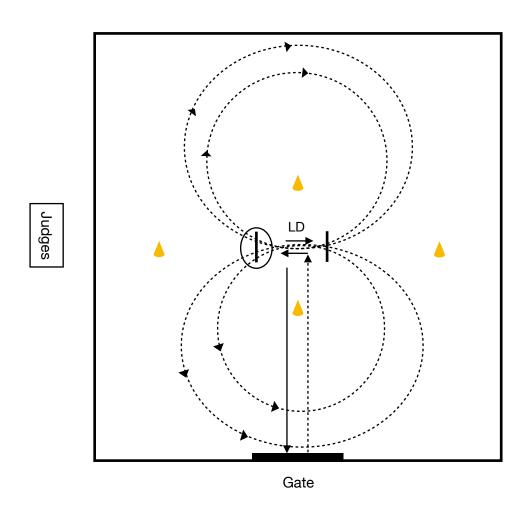
- 1. Trot to center with Liberty team traveling at right shoulder.
- 2. Turn left to face judges.
- 3. Stop at center.
- 4. Trot Liberty team 3 small circles around handler to the left.
- 5. Trot Liberty team 2 large circles around handler to the left.
- 6. Change direction at center.
- 7. Trot Liberty team 3 small circles around handler to the right.
- 8. Trot Liberty team 2 large circles around handler to the right.
- 9. Stop at center.
- 10. Demonstrate a stop cue and walk 1 circle around Liberty team, either direction.
- 11. Separate horses and lay both horses down.
- 12. Stand <u>both</u> horses up and move back together.
- 13. Back 4 steps.
- 14. Demonstrate a stop cue and walk at least 10 feet away from Liberty team.
- 15. Call Liberty team to handler.

Exit arena

CLASS: Liberty Team (2+ horses)

LEVEL: Distinguished

PATTERN: 1



CLASS: Liberty Team (2+ horses)
LEVEL: Advanced

**PATTERN:** 1

- 1. Trot to center with Liberty team traveling at right shoulder.
- 2. Turn left to face judges.
- 3. Stop at center.
- 4. Trot Liberty team 3 small circles around handler to the left.
- 5. Canter Liberty team 2 large circles around handler to the left.
- 6. Change direction at center, at the trot.
- 7. Trot Liberty team 3 small circles around handler to the right.
- 8. Canter Liberty team 2 large circles around handler to the right.
- 9. Stop at center.
- 10. Demonstrate a stop cue and walk 1 ¼ circles around Liberty team, either direction.
- 11. Trot Liberty team 2 small circles—with 1 horse traveling to the right and 1 horse traveling to the left.
- 12. Stop Liberty team at center with horses facing the same direction.
- 13. Separate horses and lay 1 horse down.
- 14. Trot the standing horse 1 circle around the laying down horse to the left.
- 15. Change direction of the horse traveling at liberty.
- 16. Trot the horse traveling at liberty 1 circle around the laying down horse to the right.
- 17. Stop the horse traveling at liberty.
- 18. Stand up laying down horse and move horses back together.
- 19. Demonstrate a stop cue and move at least 10 feet away from Liberty team.
- 20. Call Liberty team to handler. Exit arena.

**CLASS:** Liberty Team (2+ horses)

LEVEL: Advanced PATTERN: 1

